

Preliminary Data B4048





B4048

Low-Loss Filter for Mobile Communication

1200,0 MHz

Preliminary Data

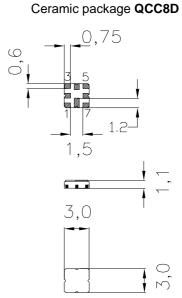


Features

- Low-loss IF filter for wireless LAN
- Balanced to balanced operation
- \blacksquare No matching network required for operation at 200 Ω
- Low amplitude ripple
- Low group delay ripple
- Usable passband 20 MHz
- Package for Surface Mounted Technology (SMT)

Terminals

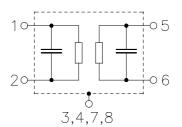
■ Gold-plated Ni



Dimensions in mm, approx. weight 0,037 g

Pin configuration

1	Balanced Input
2	Balanced Input or input grounded
3, 7	To be grounded
5	Balanced output
6	Balanced output or output ground
4, 8	Case ground, to be grounded



Туре	Ordering code	Marking and Package according to	Packing according to		
B4048	B39122-B4048-U810	C61157-A7-A67	F61074-V8101-Z000		

Electrostatic Sensitive Device (ESD)

Maximum ratings

Operating temperature range	Τ	10 /+ 85	°C	
Storage temperature range	$T_{\rm stg}$	- 40 /+ 85	°C	
DC voltage	$V_{\rm DC}$	0	V	
Input power max.	P_{IN}	0	dBm	source and load impedance 200 Ω continuous wave signal



B4048

Low-Loss Filter for Mobile Communication

1200,0 MHz

Preliminary Data

Characteristics

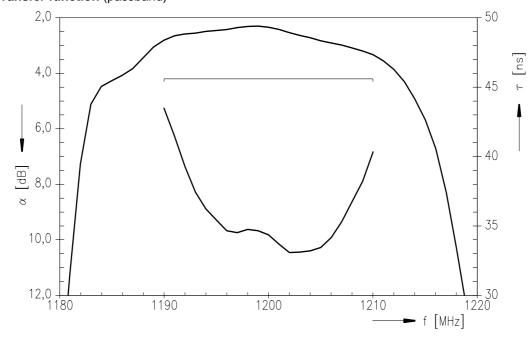
Operating temperature range: $T=10^{\circ} \text{C to } 85^{\circ} \text{C}$ Terminating source impedance: $Z_{\text{S}}=200~\Omega$ Terminating load impedance: $Z_{\text{L}}=200~\Omega$

		min.	typ.	max.	
Center frequency	$f_{\mathbb{C}}$	_	1200,0	_	MHz
Maximum insertion attenuation 1190,0 1210,0 MHz	α_{max}	_	3,4	4,2	dB
Amplitude ripple (p-p) 1190,0 1210,0 MHz	Δα	_	1,3	2,0	dB
Group delay ripple (p-p) 1190,0 1210,0 MHz	Δτ	_	8,6	20,0	ns
Group delay 1190,0 1210,0 MHz	τ	25,0	41,5	55,0	ns
VSWR 1190,0 1210,0 MHz		_	1,4	1,6	
Absolute attenuation	α				
0,0 1100,0 MHz		43,0	49,0	_	
1100,0 1160,0 MHz		40,0	47,0	_	
1160,0 1170,0 MHz		32,0	40,0	_	
1230,0 1240,0 MHz		30,0	38,0	_	
1240,0 1800,0 MHz		40,0	44,0	_	
1800,0 4000,0 MHz		35,0	42,0	_	



B4048 **SAW Components Low-Loss Filter for Mobile Communication** 1200,0 MHz **Preliminary Data Transfer function** 0 55 5 10 50 15 20 45 25 _30,00 30 40 32,00 α [dB] 35 40,00 40,00 40 35 45 50 7 30 55 60 <u>F</u> 1125 1250 1150 1175 1200 1225

Transfer function (passband)



➤ f [MHz]



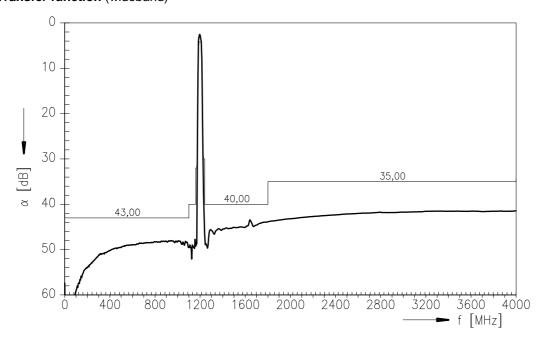
SAW Components B4048

Low-Loss Filter for Mobile Communication 1200,0 MHz

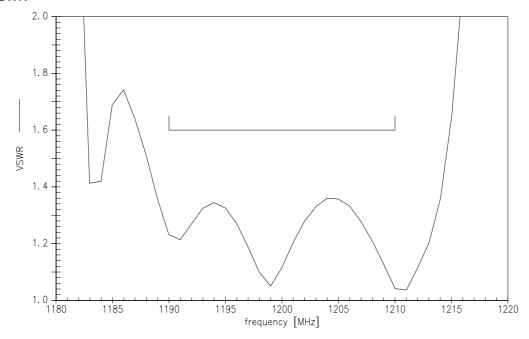
Preliminary Data



Transfer function (wideband)



VSWR





B4048

Low-Loss Filter for Mobile Communication

1200,0 MHz

Preliminary Data



Published by EPCOS AG Surface Acoustic Wave Components Division, OFW E MF P.O. Box 80 17 09, D-81617 München

© EPCOS AG 1999. All Rights Reserved.

As far as patents or other rights of third parties are concerned, liability is only assumed for components per se, not for applications, processes and circuits implemented within components or assemblies.

The information describes the type of component and shall not be considered as assured characteristics.

Terms of delivery and rights to change design reserved.

For questions on technology, prices and delivery please contact the sales offices of EPCOS AG or the international representatives.

Due to technical requirements components may contain dangerous substances. For information on the type in question please also contact one of our sales offices.